

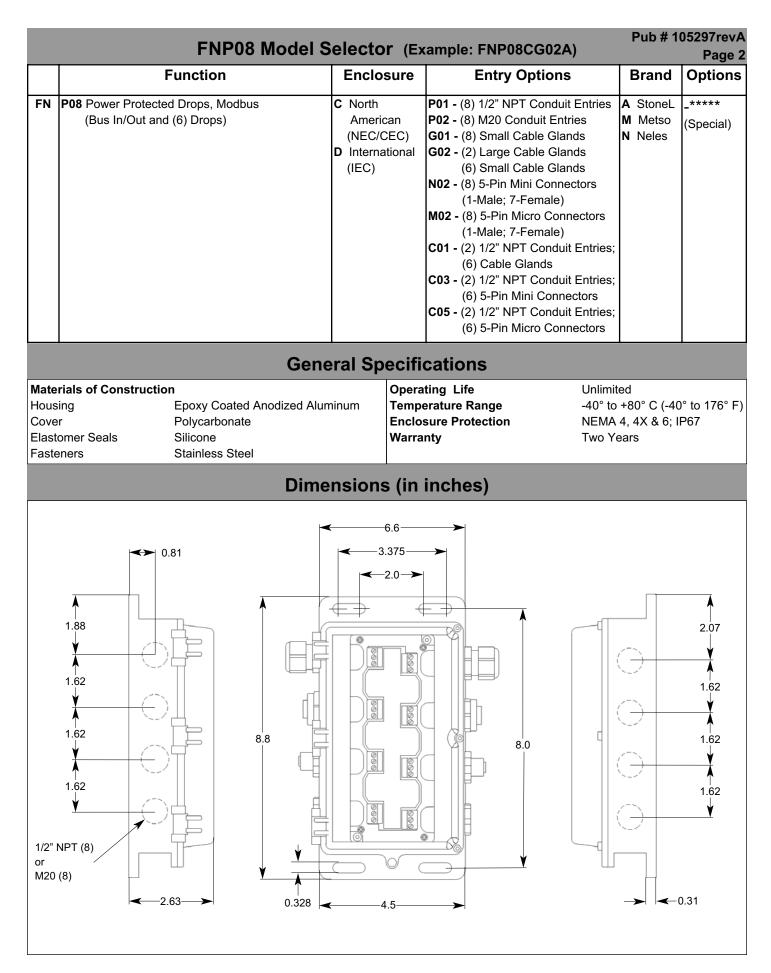


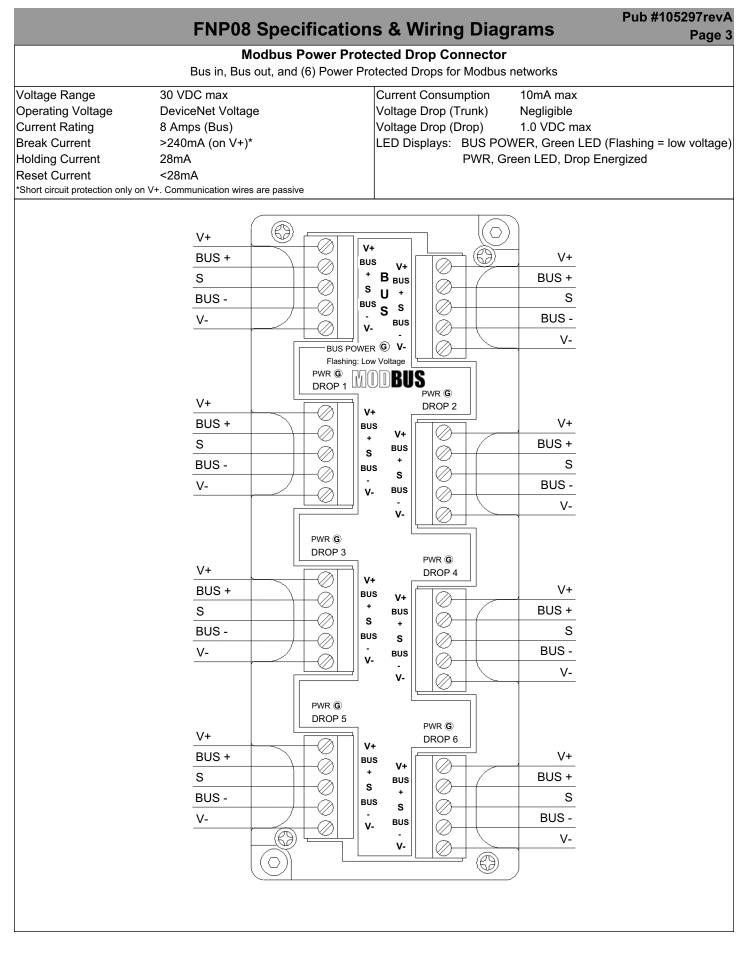


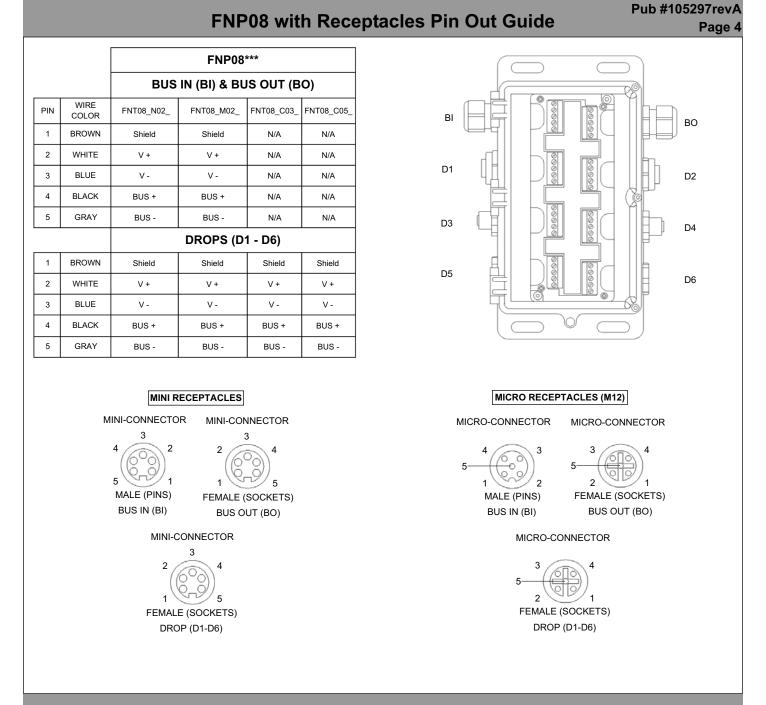
StoneL One StoneL Dr 26271 US Hwy 59 Fergus Falls, MN 56537 USA

Telephone: 218.739.5774 Toll Free: 800.843.7866 Fax: 218.739.5776 E-mail: sales@stonel.com Website: www.stonel.com

Approval Agency Controlled Document. No Changes Authorized Without Prior Agency Approval







FNP08 Mounting Instructions

Mounting The FieldBlock Enclosure

- 1. Locate the position where the FieldBlock enclosure will be mounted. Ensure that hinged cover of the unit will have sufficient clearance to be opened.
- 2. Attach the FieldBlock enclosure to a wall or other stationary flat surface using the mounting holes provided.

Attaching Cables and Connectors

- 1. Cable glands and connectors are provided for convenient wiring. Ensure all connections are securely tightened.
- 2. Follow all applicable NEC codes and other regulations.

Installing & Removing Cover

- 1. To insure NEMA 4, 4X and 6 ratings are maintained the cover **must be** completely closed and the gasket sealed to keep out water.
- 2. Tighten cover screws to 05-30 inch lbs.