

# Valmet – focus on profitability improvement

SEB Nordic Seminar 2015, Copenhagen

Pasi Laine, President and CEO





## 4 Conclusions



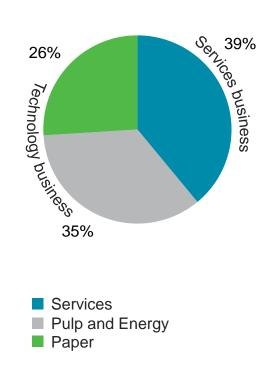
## Valmet overview



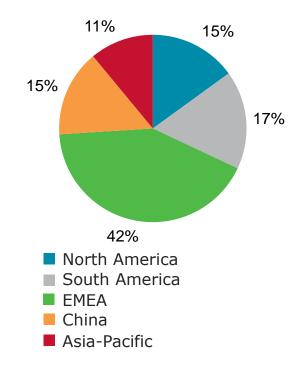
# Key figures

- > Net Sales 2,613 MEUR <sup>(1</sup>
- > EBITA before NRI <sup>(2</sup> 54 MEUR
- > Gearing 0%
- > Employees 10,500
- > Global market leader with #1-2 market positions in all markets served

Sales split by business (2013)<sup>1</sup>



Sales by geographic area (2013)<sup>1</sup>



Valmet 🔷

4 January, 2015 © Valmet | SEB Nordic Seminar

# Three business lines serving pulp, paper and energy industries



### **Services**

- Mill and plant improvements
- Roll and workshop services
- Parts and fabrics
- Life-cycle services



## **Pulp and Energy**

Technologies and solutions for

- Pulp production
- Energy production
- Biomass conversion



## Paper

Technologies and solutions for

- Board production
- Tissue production
- Paper production



# Strong global presence – good platform for growth

### North America

- Large installed base to be serviced
- Growth opportunity in increased outsourcing
- Capital project opportunities in tissue and board



### **EMEA**

 Large installed base to be serviced

 Growth opportunity in increased outsourcing

 Machine closures in printing and writing

 Capital project opportunities in pulp, tissue, and bioenergy

### China

- Capital project opportunities in board and tissue
- Good services market with growth potential

1,942 employees Net sales<sup>1)</sup> EUR **389** m

### South America

- Capital project opportunities
- in pulp, tissue and bioenergy
- Good services growth potential

## S By ntial Net sales<sup>1)</sup> EUR 442 m EUR 442 m

## Asia PacificCapital project

- opportunities in pulp, tissue, and board
- Good services market with growth potential



Net sales<sup>1)</sup> EUR **285** m





428

## Global customer base



Key customers





#### Key customers



Valmet is a registered trademark of Valmet Corporation. Other trademarks appearing here are trademarks of their respective owners.



#### Key customers



Valmet 🔷

# Valmet's way forward

#### **Our Mission**

Converting renewable resources into sustainable results

#### Our Strategy

Valmet develops and supplies competitive technology and services to the pulp, paper and energy industries.

We are committed to moving our customers' performance forward.

#### Our Must-Wins

- ↗ Customer excellence
- Leader in technology and innovation
- ↗ Winning team

#### **Our Vision**

To become the global champion in serving our customers

Our Values create and strengthen our culture Customers - We move our customers' performance forward Renewal – We promote new ideas to create the future Excellence – We improve every day to deliver results People – We work together to make a difference

#### **Megatrends**

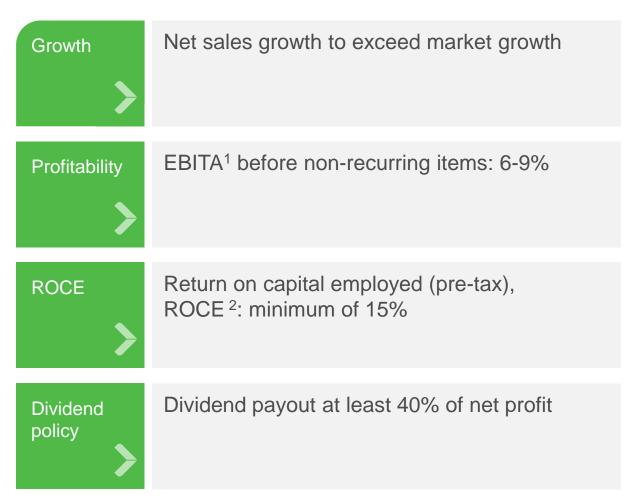
- Need for renewable solutions
- Bio-economy and climate change
- Increase in standards of living



# Financial targets



# **Financial targets**





1) EBITA before non-recurring items = operating profit + amortization + non-recurring items

2) ROCE (pre-tax) = (profit before taxes + interests and other financial expenses) / (balance sheet total - non-interest-bearing liabilities)



## Q3/2014 in brief



# Q3/2014 in brief



## Orders received on a par with Q3/2013 in services

- Services orders on a par with Q3/2013
- Net sales decreased compared with Q3/2013



## Orders received slowed down in capital business from high level in H1/2014

- Orders received increased in Paper, and Pulp and Energy compared with Q3/2013
- Net sales increased in Pulp and Energy and decreased in Paper compared with Q3/2013



## Order backlog at EUR 2.3 billion

Order backlog EUR 914 million higher than at the beginning of the year

## Profitability continued to improve according to plan

- EBITA margin improved compared with Q3/2013 and Q2/2014
- EBITA increased compared with Q2/2014
- SG&A expenses decreased by EUR 17 million compared with Q3/2013
- Gross profit increased by EUR 9 million compared with Q3/2013
- Further profitability improvement potential through savings in procurement and quality, by actions to improve project and service margin, by continuing to improve cost competitiveness, and by improving product cost competitiveness to increase gross profit



## Strong balance sheet and good cash flow

- Net debt EUR -158 million, and gearing -20%
- Cash flow provided by operating activities EUR 117 million

EBITA = Earnings before interest, taxes and amortization and non-recurring items



# Key figures Q3/2014

EUR million	Q3/2014	Q3/2013	Change	Q1-Q3/2014	Q1-Q3/2013	Change
Orders received	466	382	22%	2,590	1,754	48%
Order backlog <sup>1</sup>	2,312	1,658	39%	2,312	1,658	39%
Net sales	590	601	-2%	1,697	1,946	-13%
EBITA <sup>2</sup>	32	31	4%	58	79	-27%
% of net sales	5.5%	5.1%		3.4%	4.1%	
EBIT <sup>3</sup>	26	-17		35	7	>100%
% of net sales	4.4%	-2.8%		2.1%	0.4%	
Earnings per share, EUR	0.11	-0.10 <sup>5</sup>		0.14	-0.01 <sup>5</sup>	
Return on capital employed (ROCE), before taxes <sup>4</sup>				6%	1%	
Cash flow provided by operating activities	117	12	>100%	206	-5	
Gearing <sup>1</sup>				-20%	0%	

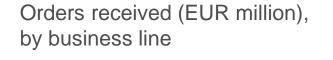
Non-recurring items: EUR -1 million in Q3/2014 (EUR -41 million in Q3/2013), EUR -7 million in Q1-Q3/2014 (EUR -52 million in Q1-Q3/2013)

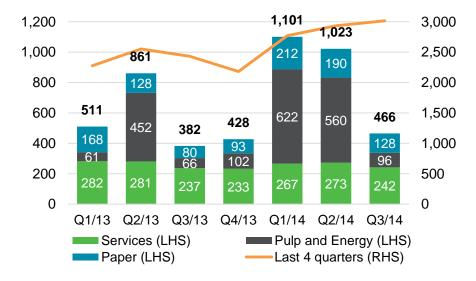
- 1) At the end of period
- 2) Before non-recurring items
- 3) After non-recurring items
- 4) Annualized
- 5) The earnings per share information was computed as if the shares issued in conjunction with the Demerger had been outstanding for the comparison period.

The comparison figures are based on financial carve-out data. The balance sheet and its related key figures as at December 31, 2013 are based on actual figures.

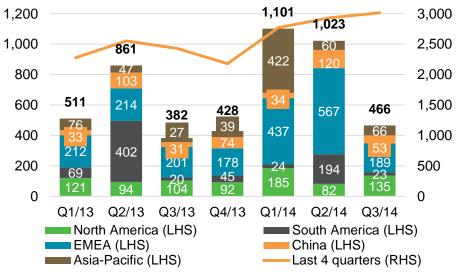


# Orders received EUR 2.6 billion in Q1-Q3/2014





# Orders received (EUR million), by area



- · Orders received at the previous year's level in Services
- Orders received increased in Pulp and Energy
- Orders received increased in Paper
- Orders received increased in North America, Asia-Pacific, and China



# Customer activity increased in 2014

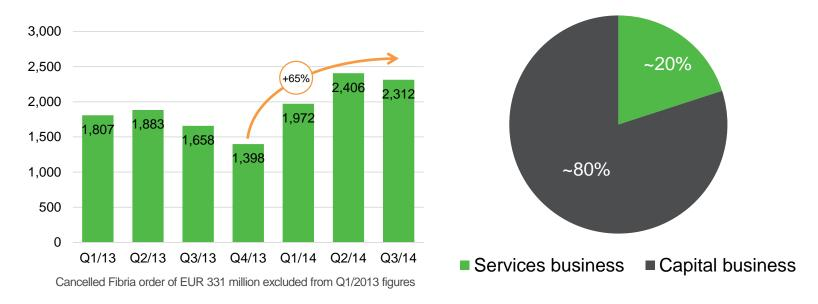
_			-	
Date	Description	Business line	Country	Value
Jan 27	Multi-fuel boiler	Pulp and Energy	Finland	Not disclosed
Jan 31	Upgrade of recovery boiler and power boiler	Pulp and Energy	Sweden and Bulgaria	Not disclosed
Feb 7	Key technology for pulp mill	Pulp and Energy	Indonesia	Approximately EUR 340 million
Feb 10	Paper machine rebuild	Paper	Austria	Not disclosed (typically above EUR 20 million)
Feb 13	Heat recovery steam generator	Pulp and Energy	Sweden	Nearly EUR 10 million
Feb 27	Wood-chip-fired heating plant	Pulp and Energy	Finland	Around EUR 27 million
Mar 7	Containerboard line	Paper	Vietnam	Not disclosed
Mar 19	Tissue production line	Paper	Mexico	Not disclosed (typically EUR 20-40 million)
Mar 27	CompactCooking G2 cooking plant	Pulp and Energy	Sweden	About EUR 30 million
Apr 3	Advantage tissue production line	Paper	Turkey	Not disclosed
Apr 28	Large-scale boiler plant	Pulp and Energy	Finland	Typically one third of the total investment of EUR 260 million.
May 5	Pulp and board production lines	Paper, and Pulp and Energy	China	Around EUR 115 million
May 6	Finalized order agreement for pulp dryers	Pulp and Energy	Brazil	A project of this size and scope is typically valued at EUR 150-200 million.
May 13	Paper machine grade conversion rebuild	Paper	Finland	Around EUR 30 million
May 20	Complete boiler plant	Pulp and Energy	Hungary	About EUR 50 million
May 20	Complete boiler plant	Pulp and Energy	Czech Republic	About EUR 50 million
May 21	Part of a major pulp mill rebuild	Pulp and Energy	Thailand	Around EUR 30 million
May 21	A boiler plant	Pulp and Energy	Finland	Around EUR 30 million
Jun 3	Major rebuild and new equipment for pulp mill	Pulp and Energy	Sweden	Around EUR 200 million
Jun 27	Complete Advantage ThruAir tissue line	Paper	USA	Not disclosed
Jul 2	Advantage DCT 200 tissue line	Paper	Middle East	Not disclosed
Aug 4	Advantage NTT line	Paper	USA	Not disclosed
Aug 15	Paper machine grade conversion rebuild	Paper	Thailand	Typically valued at around EUR 20 million
Aug 18	OptiConcept M board production line	Paper	USA	Not disclosed
Aug 20	Tissue production line	Paper	Turkey	Not disclosed
Oct 13	Biomass based power plant	Pulp and Energy	Sweden	About EUR 30 million
Oct 30	Advantage DCT 200HS tissue line	Paper	China	Not disclosed
Nov 20	Advantage DCT 200HS tissue line	Paper	Poland	Not disclosed
Dec 15	New machine for folding boxboard production	Paper	Sweden	Typically valued at around EUR 60-70 million



# Order backlog at EUR 2.3 billion

## Order backlog (EUR million)

Structure of order backlog

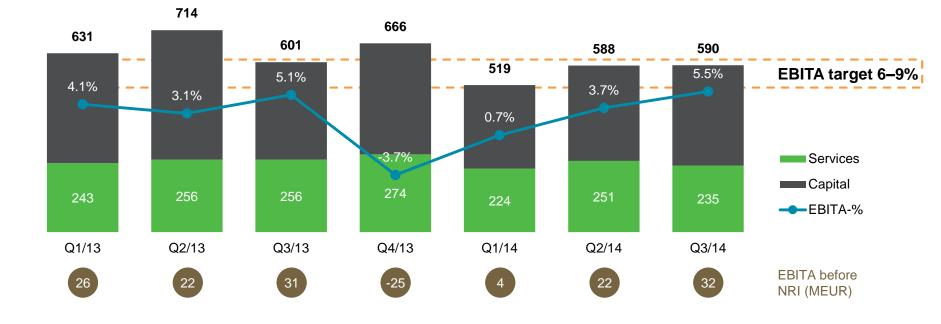


- Order backlog EUR 914 million higher that at the end of 2013
- Approximately 20% of the order backlog relates to the Services business line



# Net sales and profitability development

## Net sales and EBITA before NRI (EUR million)

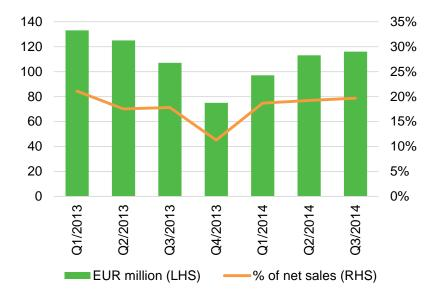


- Net sales stable compared with Q3/2013
- Profitability on an improving trend since Q4/2013

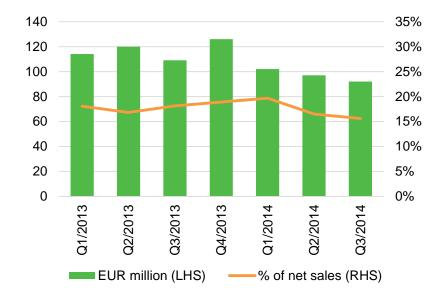


# Good development in gross profit and SG&A expenses

Gross profit (EUR million and % of net sales)



SG&A (EUR million and % of net sales)



- Selling, general and administrative expenses (SG&A) declined further
- Gross profit improved
- Further actions to improve gross profit through Must-Win implementation



# Key Must-Win objectives to improve profitability to the targeted level of 6–9%

Improve project and service margin	Reduce quality costs and lead times	Savings in procurement	Continue to improve cost competitiveness	Improve product cost competitiveness to increase gross profit
<ul> <li>Harmonization of processes</li> <li>Localization of competencies</li> <li>Better selection of sales cases</li> <li>Development in project management</li> </ul>	<ul> <li>Common quality development approach</li> <li>Quality tools and processes</li> <li>Highlight the importance of quality initiatives and accountability</li> </ul>	<ul> <li>Increase sourcing from cost competitive countries</li> <li>Increase use of sub-contracting</li> <li>Consolidation of shipment and warehouse network</li> </ul>	<ul> <li>Focus on cost competitiveness also after the EUR 100 million program</li> </ul>	<ul> <li>Focus on cost efficient design</li> <li>Modularity and standardization</li> </ul>



# Guidance and short-term market outlook

## Guidance for 2014 (as given on February 6, 2014)



Valmet estimates that net sales in 2014 will decline from the 2013 level and EBITA before non-recurring items will increase in comparison with 2013

## Short-term market outlook

		Q4/2013	Q1/2014	Q2/2014	Q3/2014
Services		Satisfactory	Satisfactory	Satisfactory	Satisfactory
Pulp and	Pulp	Satisfactory	Satisfactory	Satisfactory	Satisfactory
Energy	Energy	Satisfactory	Satisfactory	Satisfactory	Satisfactory
Paper	Board and Paper	Satisfactory	Satisfactory	Good	Good
	Tissue	Satisfactory	Satisfactory	Satisfactory	Satisfactory



# Conclusion



# Valmet's way forward

#### **Our Mission**

Converting renewable resources into sustainable results

#### Our Strategy

Valmet develops and supplies competitive technology and services to the pulp, paper and energy industries.

We are committed to moving our customers' performance forward.

#### Our Must-Wins

- ↗ Customer excellence
- Leader in technology and innovation
- ↗ Winning team

#### **Our Vision**

To become the global champion in serving our customers

Our Values create and strengthen our culture Customers - We move our customers' performance forward Renewal – We promote new ideas to create the future Excellence – We improve every day to deliver results People – We work together to make a difference

#### **Megatrends**

- Need for renewable solutions
- Bio-economy and climate change
- Increase in standards of living



## Important notice

IMPORTANT: You must read the following before continuing. The following applies to this document, the oral presentation of the information in this document by Valmet (the "Company") or any person on behalf of the Company, and any question-and-answer session that follows the oral presentation (collectively, the "Information"). In accessing the Information, you agree to be bound by the following terms and conditions.

The Information is not directed to, or intended for distribution to or use by, any person or entity that is a citizen or resident of, or located in, any locality, state, country or other jurisdiction where such distribution or use would be contrary to law or regulation or which would require any registration or licensing within such jurisdiction. The Information is not for publication, release or distribution in the United States, the United Kingdom, Australia, Canada or Japan.

The Information does not constitute or form part of, and should not be construed as an offer or the solicitation of an offer to subscribe for or purchase any securities, and nothing contained therein shall form the basis of or be relied on in connection with any contract or commitment whatsoever, nor does it constitute a recommendation regarding any securities. Prospective investors are required to make their own independent investigations and appraisals of the business and financial condition of the Company before taking any investment decision with respect to securities of the Company. Prospective investors should make any investment decision solely on the basis of the information contained in the demerger prospectus published on September 23, 2013 and any stock exchange releases regarding the Company following the publication of the demerger prospectus.

No securities of the Company are being offered or sold, directly or indirectly, in or into the United States and no shares in the Company have been, or will be, registered under the Securities Act of 1933, as amended (the "Securities Act"), or under the securities laws of any state of the United States and, accordingly, may not be offered or sold, directly or indirectly, in or into the United States (as defined in Regulation S under the Securities Act), unless registered under the Securities Act or pursuant to an exemption from the registration requirements of the Securities Act and in compliance with any applicable state securities laws of the United States.

The Information is directed solely at: (i) persons outside the United Kingdom, (ii) persons with professional experience in matters relating to investments falling within Article 19(5) of the Financial Services and Markets Act 2000 (Financial Promotion) Order 2005 as amended (the "Order"), (iii) high net worth entities, and other persons to whom it may lawfully be communicated, falling within Article 49(2)(a) to (d) of the Order and (iv) persons to whom an invitation or inducement to engage in investment activity (within the meaning of section 21 of the Financial Services and Markets Act 2000) in connection with the issue or sale of any securities of the Company or any member of its group may otherwise lawfully be communicated or caused to be communicated (all such persons in (i)-(iv) above being "Relevant Persons"). Any investment activity to which the Information relates will only be available to and will only be engaged with Relevant Persons. Any person who is not a Relevant Person should not act or rely on the Information. By accessing the Information, you represent that you are a Relevant Person.

The Information contains forward-looking statements. All statements other than statements of historical fact included in the Information are forward-looking statements. Forward-looking statements give the Company's current expectations and projections relating to its financial condition, results of operations, plans, objectives, future performance and business. These statements may include, without limitation, any statements preceded by, followed by or including words such as "target," "believe," "expect," "aim," "intend," "may," "anticipate," "estimate," "plan," "project," "will," "can have," "likely," "should," "could" and other words and terms of similar meaning or the negative thereof. Such forward-looking statements involve known and unknown risks, uncertainties and other important factors beyond the Company's control that could cause the Company's actual results, performance or achievements to be materially different from the expected results, performance or achievements are based on numerous assumptions regarding the Company's present and future business strategies and the environment in which it will operate in the future.

No representation, warranty or undertaking, express or implied, is made as to, and no reliance should be placed on, the fairness, accuracy, completeness or correctness of the Information or the opinions contained therein. The Information has not been independently verified and will not be updated. The Information, including but not limited to forward-looking statements, applies only as of the date of this document and is not intended to give any assurances as to future results. The Company expressly disclaims any obligation or undertaking to disseminate any updates or revisions to the Information, including any financial data or forward-looking statements, and will not publicly release any revisions it may make to the Information that may result from any change in the Company's expectations, any change in events, conditions or circumstances on which these forward-looking statements are based, or other events or circumstances arising after the date of this document. Market data used in the Information not attributed to a specific source are estimates of the Company and have not been independently verified.



