Financial Statements Review 2021:

Strong order intake and sales volume supporting solid profitability

Simo Sääskilahti, interim President and CEO

Merger consideration and forward-looking statements

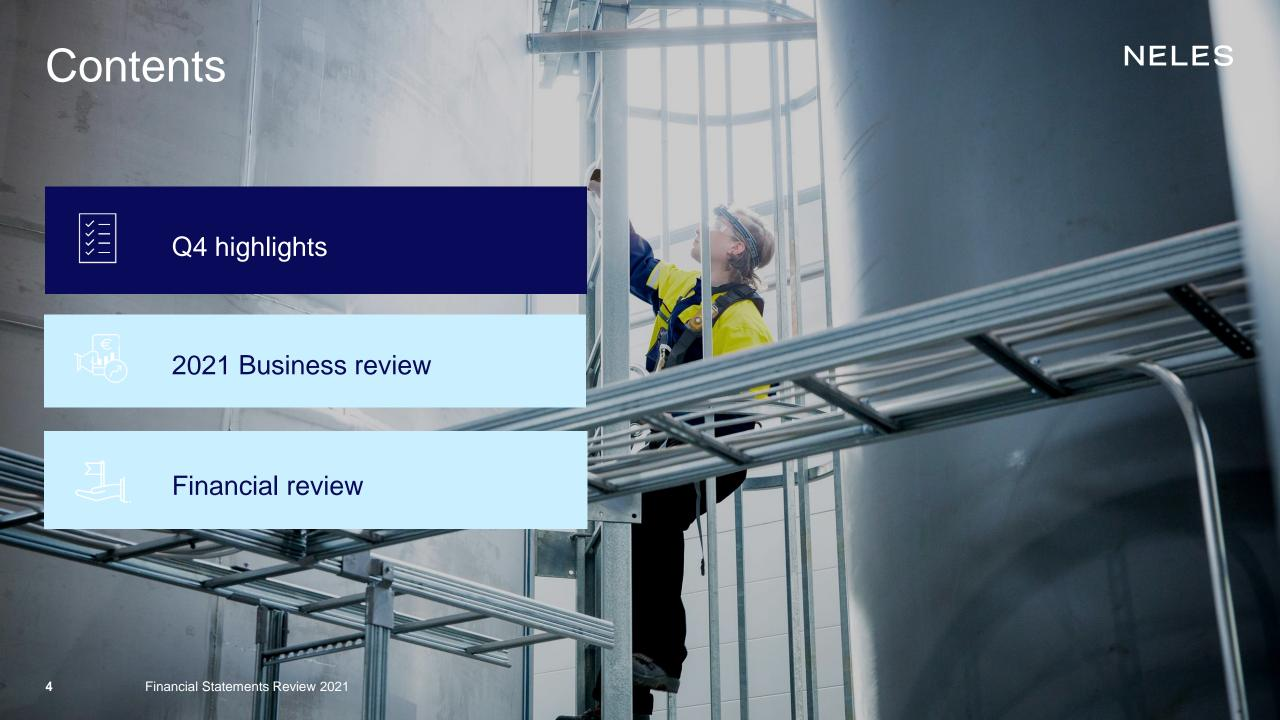
This Financial Statements Review is not an offer of merger consideration shares in the United States. The merger consideration shares have not been and will not be registered under the U.S. Securities Act of 1933 (the "Securities Act"), and may not be offered, sold or delivered within or into the United States, except pursuant to an applicable exemption of, or in a transaction not subject to, the Securities Act. There will be no public offering of securities in the United States. This Financial Statements Review does not constitute an offer of or an invitation by or on behalf of, Neles, Valmet, or any other person, to purchase any securities.

This presentation contains forward-looking statements that reflect the current views of Neles. These forward-looking statements include statements with regard to the expected development of business, results of operations and financial position of Neles. Accordingly, you should consider them with caution. Such statements are subject to risks and uncertainties, most of which are difficult to predict and are generally beyond the control of Neles. Among the factors that might influence our ability to achieve our objectives are the progress of our strategy implementation. In addition, stronger than expected competition, technological innovations, legal proceedings and regulatory developments, among other factors, may have a material adverse effect on our results. Further, the economic downturn in our markets, due to the COVID-19 pandemic or otherwise, may also have an impact on our business development and the availability of financing on favorable conditions. If these or other risks and uncertainties materialize, or if the assumptions underlying any of these statements prove incorrect, our actual performance may materially differ from the performance expressed or implied by forward-looking statements. We can offer no assurance that our estimates or expectations will be achieved. Without prejudice to existing obligations under capital market law, we do not assume any obligation to update forward-looking statements to take new information or future events into account or otherwise.

Important note about this financial information

In this Financial Statements Review, a comparable cash flow statement is disclosed in addition to IFRS financial information. Figures in parentheses refer to the corresponding period of the continuing operations in 2020 unless otherwise stated. Neles Group has been reported as one segment since June 30, 2020.

Neles Group has been reported as one segment since June 30, 2020.



Positive ending to a challenging year, 20% organic order growth in Q4

- Positive situation in Pulp, Paper and Bioproducts, as well as Services. MRO-driven business continued to recover
- Chemical and Oil & Gas projects' market situation remained weak, with clear signs of improvement at the end of the year
- Solid profitability supported by good sales volumes
- Good free cash flow, especially in Q4
- The acquisition of Flowrox valves and pumps businesses was completed in November strengthening Neles' position in the metals and mining markets
- An agreement to provide solutions for green hydrogen applications
- Board of Directors dividend proposal: EUR 0.266 per share

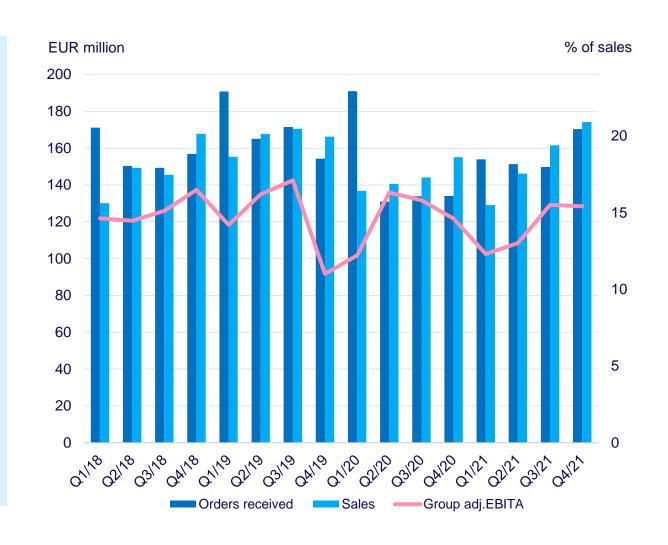


Good sales volume and business performance led to solid profitability in Q4

NELES

Group key figures – Q4/21 (Q4/20)

- Orders received EUR 170.4 (134.5) million, +27%, in comparable currencies/organic +20%
- Sales EUR 174.2 (154.9) million, +12%, in comparable currencies/organic +8%
- Services sales EUR 38.5 (35.4) million, +9%
- Adjusted EBITA EUR 26.8 (22.7) million, or 15% of sales, +18%
- Adjustment items EUR 1.9 (3.3) million
- Operating profit EUR 23.6 (18.5) million, or 14% of sales, +27%

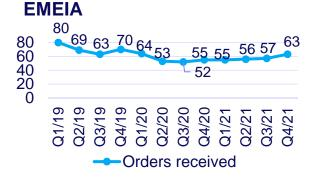


Markets and operating environment in Q4

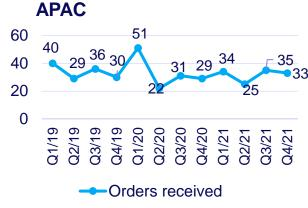


- NA: Orders grew by 61% compared to Q4/20 and 27% compared to Q3/21
- EMEIA: Orders grew by 14% compared to Q4/20, driven by the Services and MRO, project orders remained weak
- APAC: Orders grew by 11% compared to Q4/20 due to improved orders in the Services and MRO-driven businesses
- SA: Project orders had a positive impact in Q4/21. Good momentum in Services and MRO









IFRS balance sheet

EUR million	Dec 31, 2021	Dec 31, 2020
Intangible assets	111.5	73.9
Tangible assets	63.6	62.3
Right-of-use assets	45.8	50.5
Other non-current assets	31.7	30.6
Inventories	187.0	160.3
Receivables (trade and other)	128.2	130.2
Cash and cash equivalents	132.4	135.9
TOTAL ASSETS	700.2	643.8
Total equity	304.0	263.1
Interest bearing liabilities	215.6	217.3
Non-interest bearing liabilities	180.7	163.3
TOTAL EQUITY AND LIABILITIES	700.2	643.8

Key figures	Dec 31, 2021
Net debt, EUR million	81.4
Gearing, %	26.8
Equity-to-assets ratio, %	45.2
Debt to capital, %	41.5
Net debt/EBITDA ratio	0.8
Return on capital employed, before taxes continued operations, %	15.4

Market outlook

NELES

Market activity in Pulp and Paper projects is expected to continue at a good level.

Market activity in the Chemicals and Oil & Gas project business was weak during 2021. The market activity is expected to return to a satisfactory level during the next 6 months.

Market activity was satisfactory/good for the Services and the Maintenance, Repair and Operations-driven (MRO) businesses during the fourth quarter of 2021. Positive development is expected to continue in these markets and reach a good level in the first half of 2022.

The ongoing challenges in global logistics, availability of electronic components and the Covid-19 pandemic continues to create uncertainty and risks of abrupt changes in all markets important to Neles.

The market outlook reflects the management's expectation for the next six months unless otherwise stated.

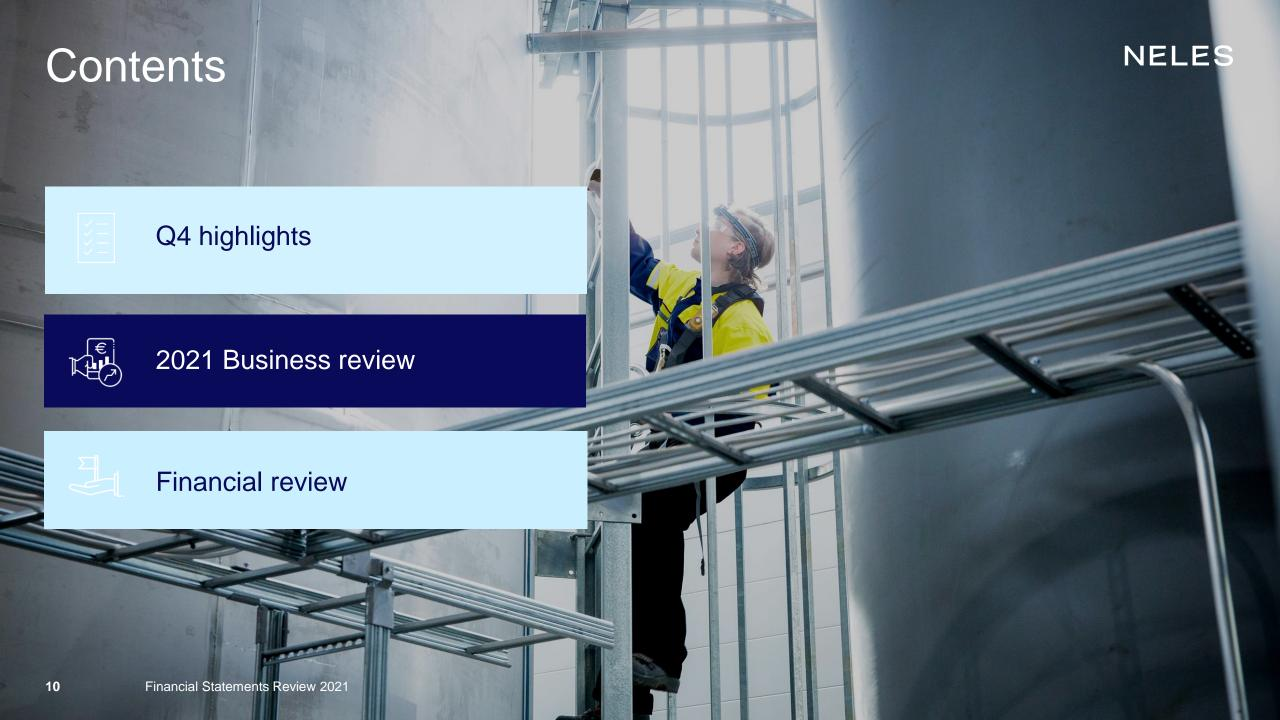
Market situation during the past quarters

Market outlook for the next six months

	Q2/2020	Q3/2020	Q4/2020	Q1/2021	Q2/2021	Q3/2021	Q4/2021	Q1-Q2/22
Pulp, Paper & Bio projects	Good	Good	Good	Good	Good	Good	Good	Good
Chemicals and Oil & Gas projects	Good	Satisfactory	Satisfactory	Weak	Weak	Weak	Weak	Satisfactory
Services & MRO-driven businesses	Satisfactory/ Weak	Weak	Weak	Satisfactory	Satisfactory	Satisfactory	Satisfactory/ Good	Good

Market condition description: good – satisfactory – weak

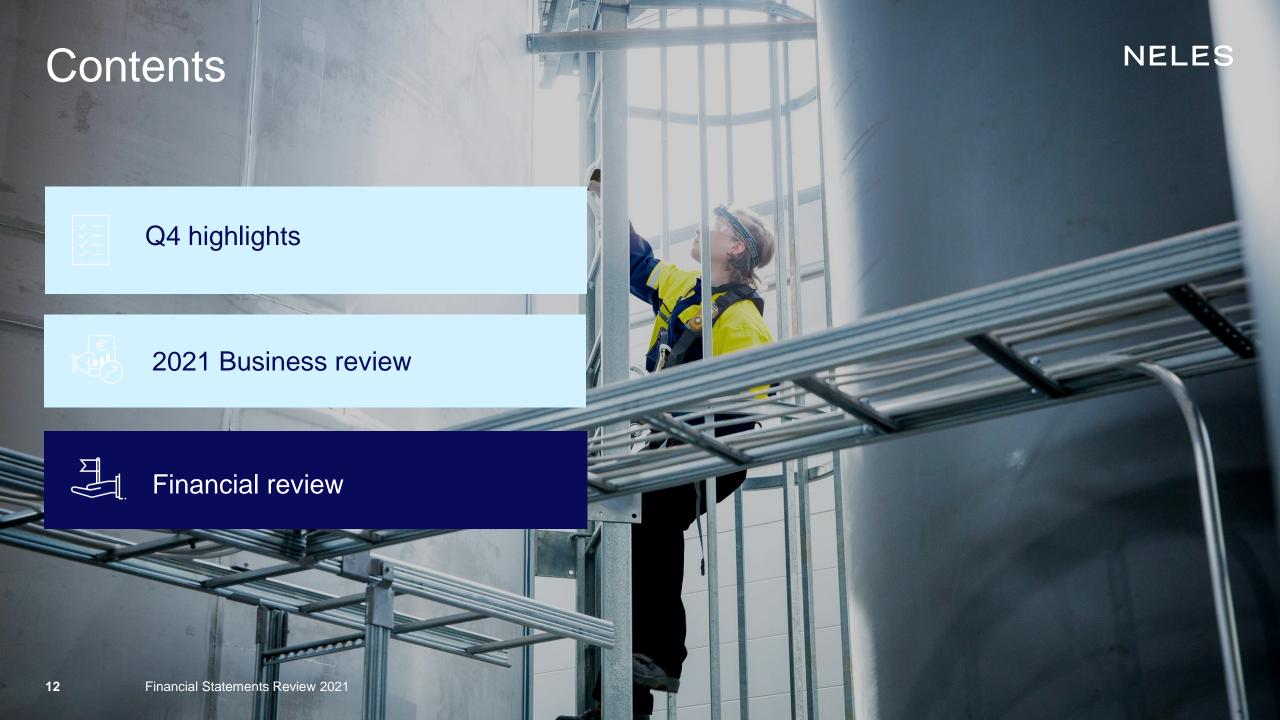
Market outlook reflects management's expectation for the next six months unless otherwise stated.



Business highlights of 2021

- Good market situation continued in Pulp, Paper & Bioproducts projects
- Recovery in Services & MRO-driven businesses
- Continued progress in developing service concepts
- Several product advancements launched
- Strengthening position in mining & metals by acquisition of Flowrox valve and pump businesses
- Advances in green hydrogen business
- Several HSE records achieved
- Continued tight cost management to keep good profitability

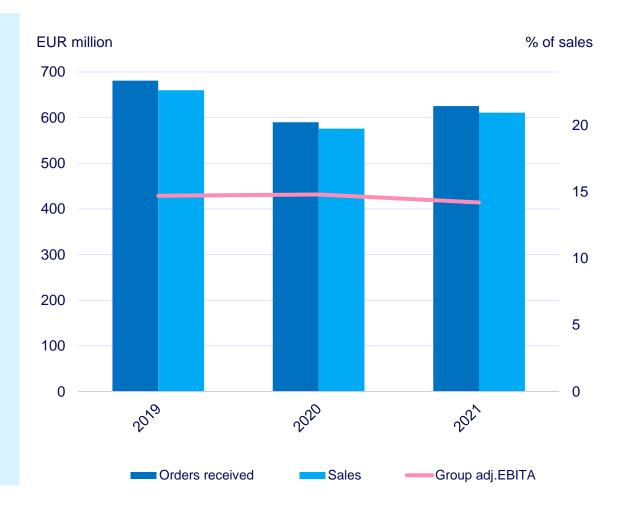




Orders, sales and profitability improved, good recovery in Services

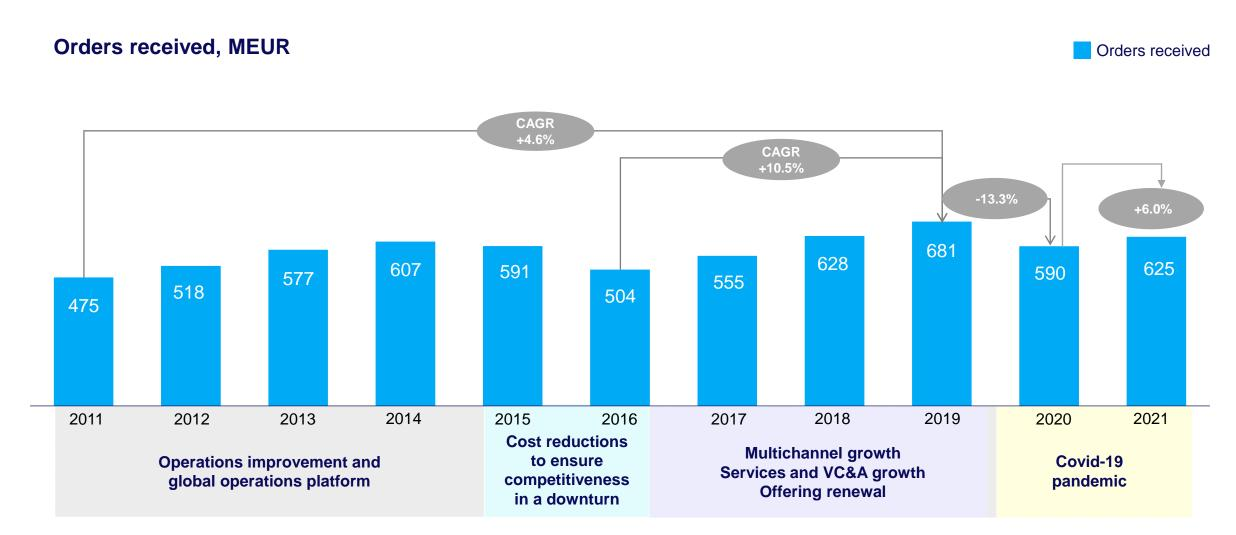
Group key figures – 2021 (2020)

- Orders received EUR 625.2 (590.1) million, +6%, in comparable currency/organic +7%
- Sales EUR 610.9 (576.3) million, +6%, in comparable currency/organic +7%
- Services sales EUR 148.1 (128.6) million, +15%
- Order backlog EUR 294.4 (270.3) million, +9%
- Adjusted EBITA EUR 86.8 (85.0) million, or 14% of sales, +2%
- Adjustment items EUR 7.2 (11.3) million, related to merger, acquisitions and changes in the long-term incentive plans
- Operating profit EUR 75.8 (70.3) million, or 12% of sales, +8%



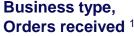
Neles has shown resilience throughout the cycles

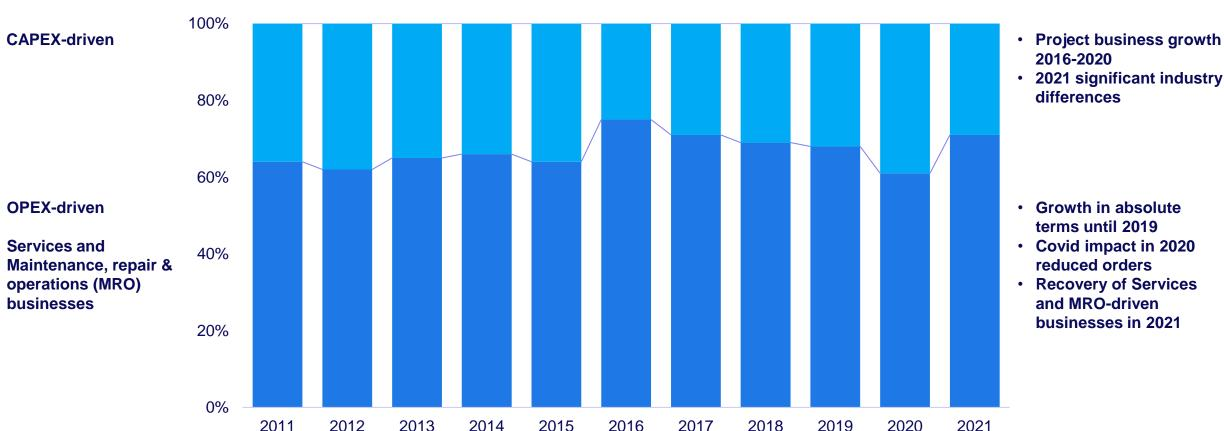




Improved Services and MRO-driven businesses, continued success in P&P projects

NELES



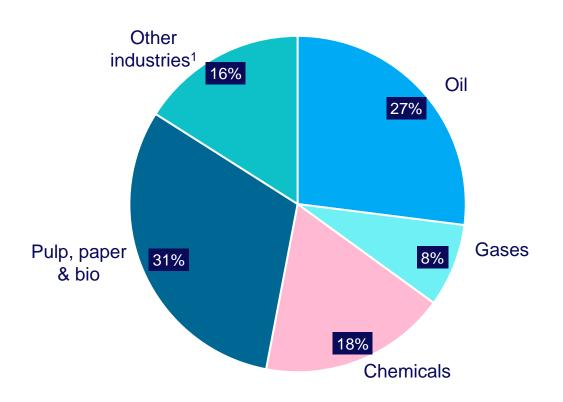


¹ 2015 based on segment figures, 2016-2017 figures based on carve out figures; The 2018-2019 figures are based on continuing operations in the 2019 financial statements; The 2020 figures are based on Neles' 2020 financial statements.

Sales diversification across customer industries

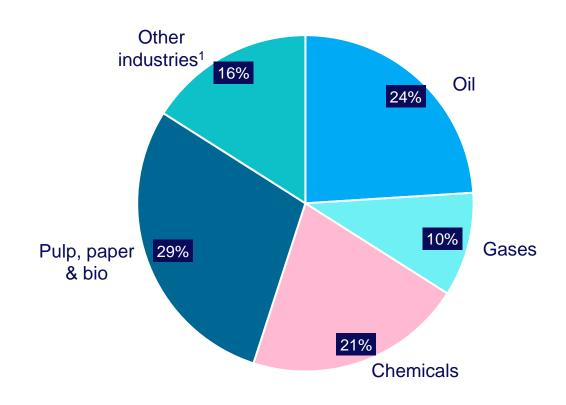
NELES

Share (%) of Neles 2021 sales



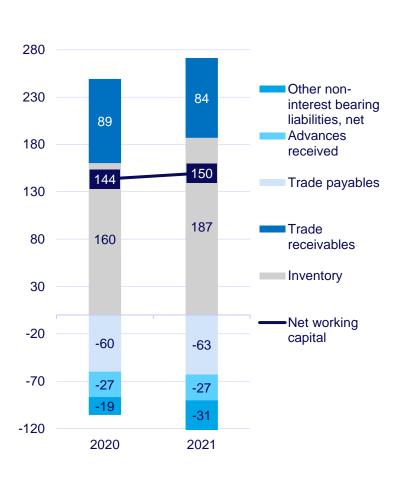
¹Incl. Mining & Metals, Power, Water treatment, Food & Bev, Pharma

Share (%) of Neles 2020 sales

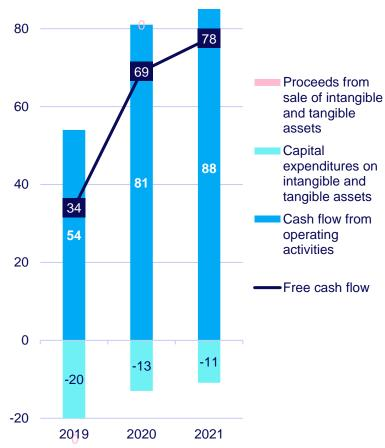


Strong free cash flow due to active management of NWC

Net working capital, EUR million



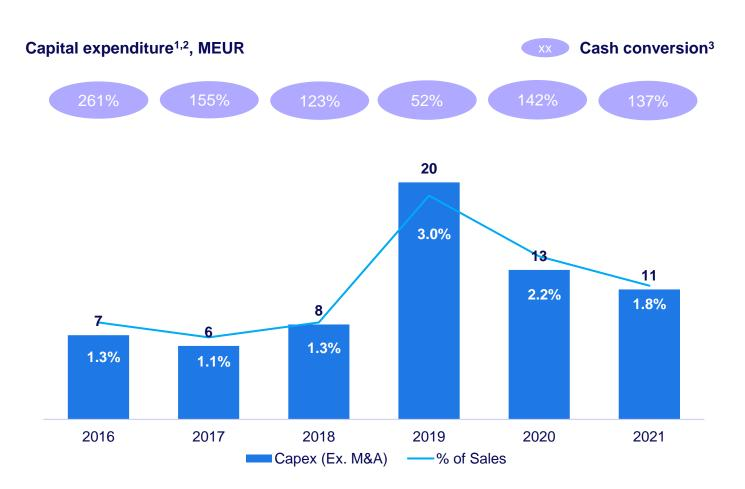
Free cash flow, EUR million



- Logistics challenges and risks of components shortages drew up inventories
- Good development in receivable turns
- Capex delayed to H2/21 and below estimated, some of the Capex postponed to 2022

Good cash conversion





- 2016–2017: Maintenance investments
- 2018–2019: System renewal investments
- 2019: System renewal investments continued and investment in new factory in China and some machining capacity additions
- 2020: Continued investments in the new China factory (completed) and systems
- 2021: Continued investments in system renewals (ERP), operations development and R&D. Some of planned Capex postponed to 2022.
- 2022: Same emphasis in Capex as in 2021.

¹²⁰¹⁶⁻²⁰¹⁷ financials based on carve-out numbers; 2018-2019 financials based on Metso's "Continuing operations" as in 2019 annual report, 2020 financials based on Neles annual report in 2020

² Capex numbers exclude M&A

 $^{^{3}}$ Cash conversion rate, % = Free cash flow/profit for the period x 100

^{4 2016–2017} cash conversion rate presenting total Metso Group including discontinued operations

Board's dividend proposal

Dividend proposal of EUR 0.266 per share (EUR 40 million), which corresponds to 70.3% of Neles net earnings

≥5%
organic
growth ambition

>€1bn orders received around 2025 >15%
EBITA
while investing
in growth

<2.5x
Net Debt/EBITDA
maintaining
a healthy
balance sheet
while investing
in growth

~40%
of underlying¹
net earnings paid
as dividends

¹Net Earnings excluding amortizations resulting from future M&A

2022 Operative focus

- Neles' new operating model implementation
- Flowrox integration
- Continued launches of product platform extensions



Reinventing reliability

















NELES