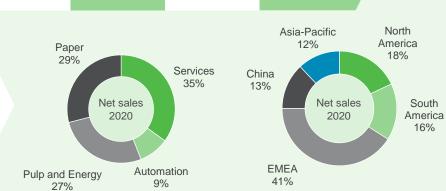
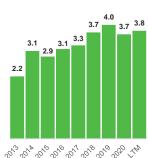
Valmet

Key financials Order backlog Orders received Net sales 3,740 2020 3,653 3,257 M€ M€ Operating cash flow Comparable EBITA Comparable EBITA **Employees** 14,046 365 9.8% 532 M€ of net sales M€







Stable business

Automation

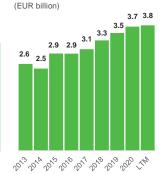
Services

Pulp and Energy Paper

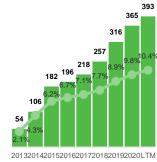
Capital business

Orders received

(EUR billion)



Net sales

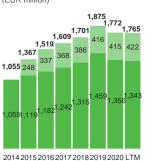


Comparable EBITA

(EUR million and %)

Net sales

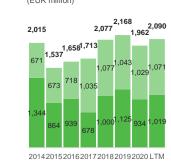
Orders received (EUR million)



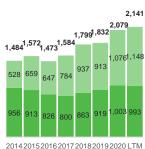
(EUR million) 1,767 1,728 1,4791,513 316 335 989

2014201520162017201820192020 LTM

Orders received (EUR million)



Net sales (EUR million)



Strong position in the growing market of converting renewables

Estimated market size for current offering (EUR) Anticipated long-term market growth

Market drivers % of net sales (2020)



Increasing role of digital media decreases demand for print papers

Demand for technology driven efficiency improvements

Need for specialty papers

> 3% of net sales

Board The state of the s 1.0 ~2-3%

World trade. e-commerce and emerging markets growth drive packaging

EUR bn

Demand for light weight board

Shift from plastic packaging to renewable materials

Conversions from paper to board

> 20% of net sales

Tissue #1

~3-4%

Rise in purchasing power and living standards

0.7

EUR bn

Urbanization and improved hygiene

Fast economic growth in emerging markets

Demand for higher quality

Consumers' higher hygiene habits

> 6% of net sales

#1-2

~1%

Pulp

Growing demand for sustainable packaging, tissue, hygiene products

1.5

EUR bn

Increasing environmental awareness and stricter regulations

and textiles

Fiber-based plastic replacement

Demand for second generation bioethanol

> 18% of net sales

Energy #1-3 2.0

Decarbonization in energy production Biomass and

EUR bn

steam production

and stricter

~1%

residual waste used in heat and process

Tightening air emissions legislation directives

9%

of net sales

estimated market size once the market recovers from the temporary negative impact of COVID on customer operations and services demand.

Automation

~1%

EUR bn Aging machines and installed automation

2.1

systems

Investments in new pulp and paper production lines and industrial decarbonization

Demand for raw material savings, process efficiencies and sustainability

Demand for Industrial Internet based solutions driven by customer digitalization

> 9% of net sales



8.0 EUR bn

Increasing pulp, tissue, board and energy production

Customer demand for resource efficiency. productivity, end-product quality, industrial internet services and reduced environmental impact

Customer focus on core, decreasing own resources and outsourcing of non-core operations

Size and gradual aging of installed base and capacity increases

Closures and conversions of non-competitive production lines

> 35% of net sales

For paper, board and tissue market position and estimated market size calculated as average during 2018-2020. For pulp, energy and automation the market position and estimated market size calculated based on 2020 figures. For services, the market position calculated from 2020 and

Investment highlights

Strong position in the growing market of converting renewables

Widest technology and services offering combined with automation excellence

Services: The widest offering and strong geographical presence

Automation: Maximizing efficiency and safety of our

Paper: World-class technology for packaging and hygiene needs

Pulp and Energy: Strong business with high market share and flexible cost structure

Systematically building the future

Financial targets

Net sales for stable business to grow over two times the market growth

Net sales for capital business to exceed market growth

Comparable EBITA: 10-12%

Comparable return on capital employed (pre-tax), ROCE: >20%

Dividend payout at least 50% of net profit